Cover page

Hollow Utron

(Machine Shop Design Schematic)

Threaded hollow construction.

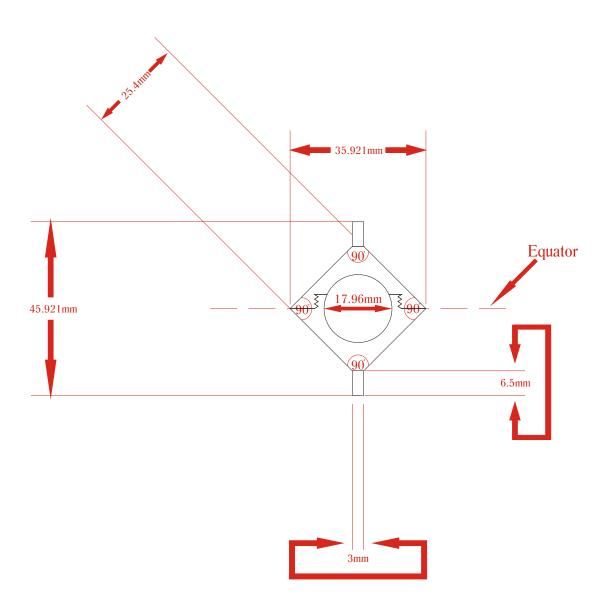
4 pages including cover page.

Red lines & text: represent measurement, angular lines of interaction, angular degrees, thickness lines, design lines and technical information / specification.
Black lines: represent actual shape and final component design to be machined.

All drawings are actual size, background page size is A4 or 21 cm x 29.7 cm.

Utron

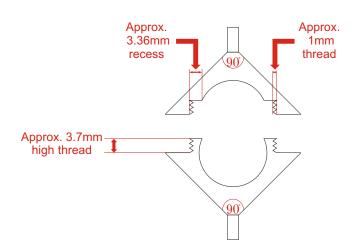
(Machine Shop Design Schematic)



Two piece, double cones, threaded so as to screw together.

Utron

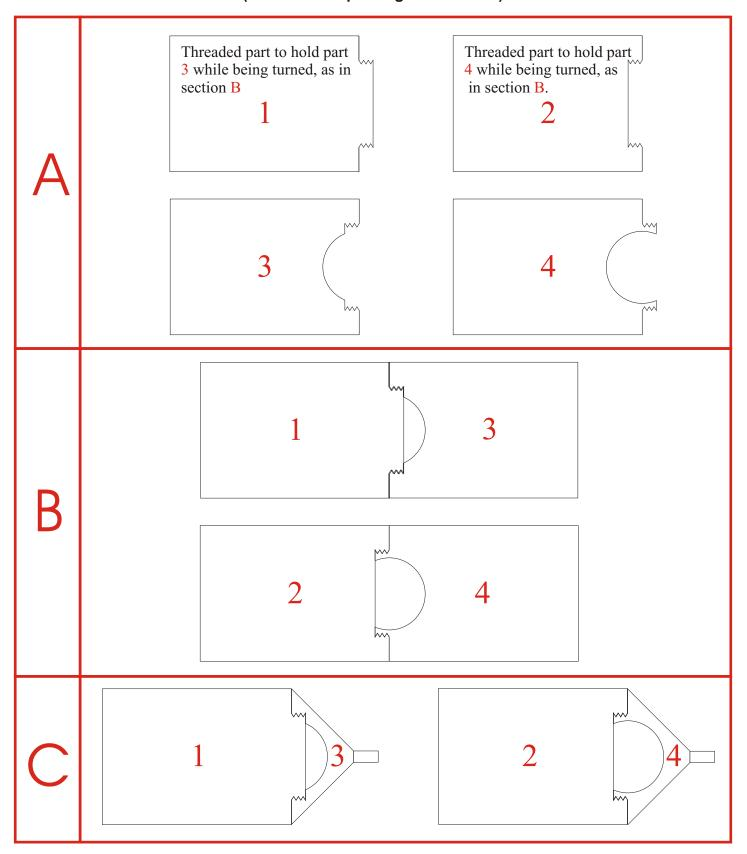
(Machine Shop Design Schematic)



Expanded view of each half.

Utron

(Machine Shop Design Schematic)



It may be necessary to begin the machining with the parts marked 1, 2, 3, 4 above in section A. With the corresponding threads machined on each end to hold the cones 3 & 4 respectively, as they are being machined.